

BeoSound Essence Remote

Quick guide



Use the correct size and type of screws and wall anchors - taking into account the construction and condition of the wall. Use 2 round-head screws (ø 3 mm, 0.12") and wall anchors each with a minimum load rating of 2.5 kg (5.5 lbs).

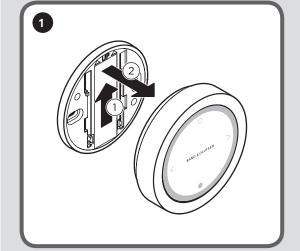
## Special notice about light partition walls

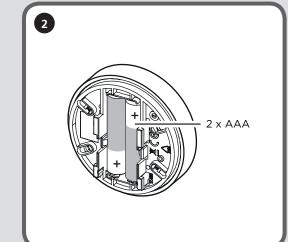
If you intend to hang the product on a gypsum wall (also known as drywall or wallboard), the wall bracket must be fastened to a vertical stud. Mounting was evaluated for use on a drywall surface.

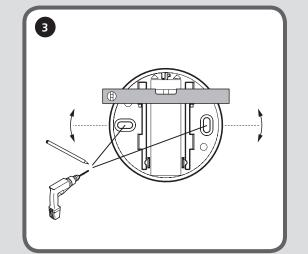
3511295 Version 1.0 1404 Subject to change without notice!

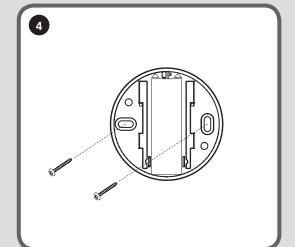



## BeoSound Essence Remote Quick guide











www.bang-olufsen.com/faq